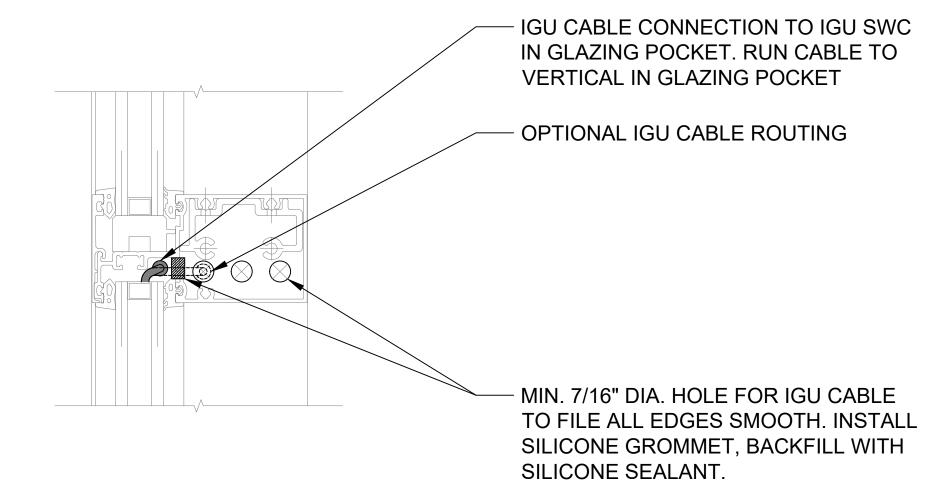


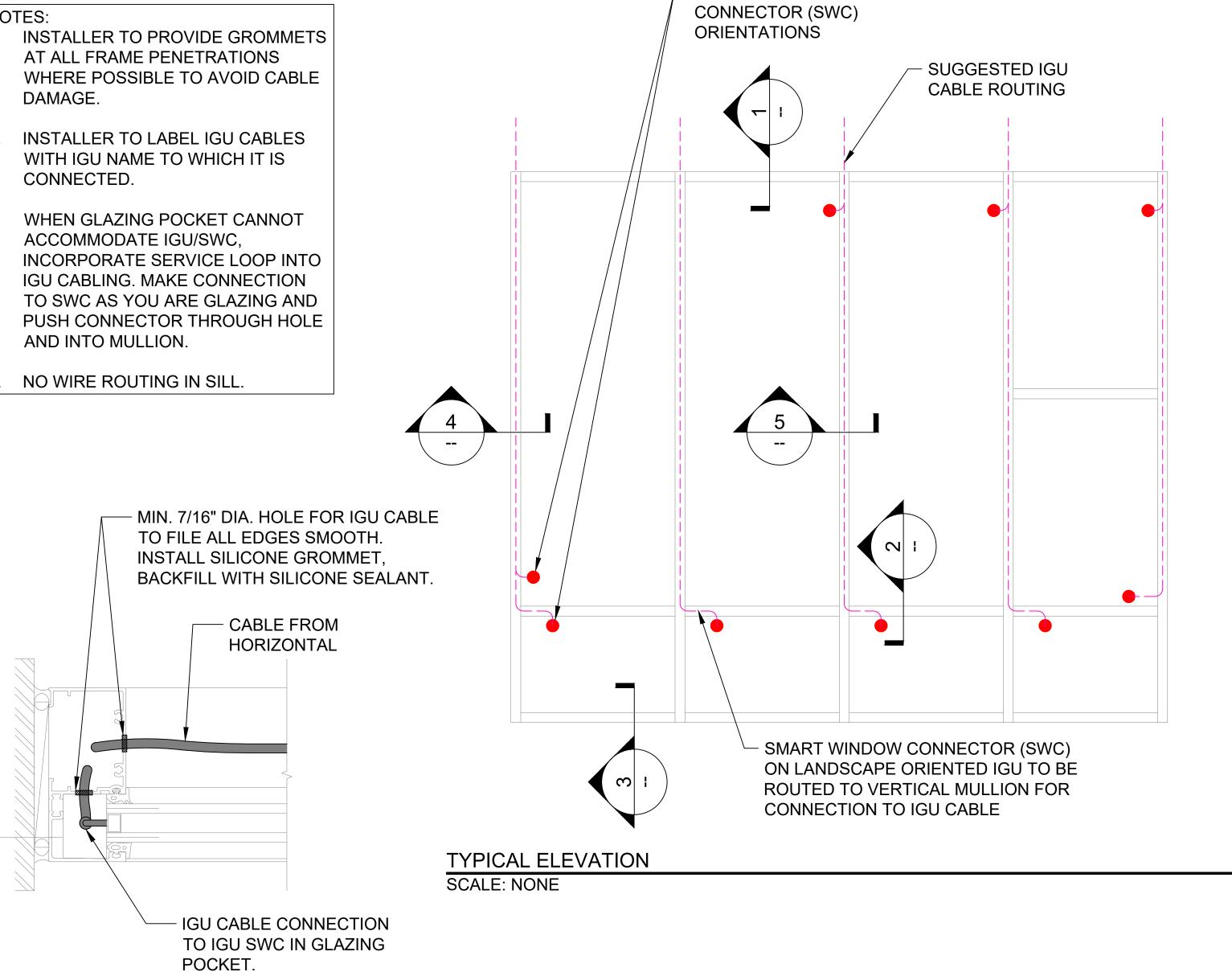
DETAIL 1 HEAD



DETAIL 2 HORIZONTAL MULLION **INSTALLER TO PROVIDE GROMMETS** AT ALL FRAME PENETRATIONS WHERE POSSIBLE TO AVOID CABLE

2. INSTALLER TO LABEL IGU CABLES WITH IGU NAME TO WHICH IT IS CONNECTED.

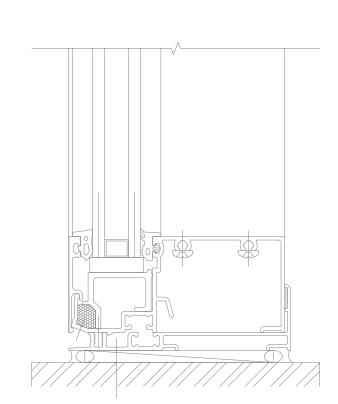
WHEN GLAZING POCKET CANNOT ACCOMMODATE IGU/SWC, IGU CABLING. MAKE CONNECTION



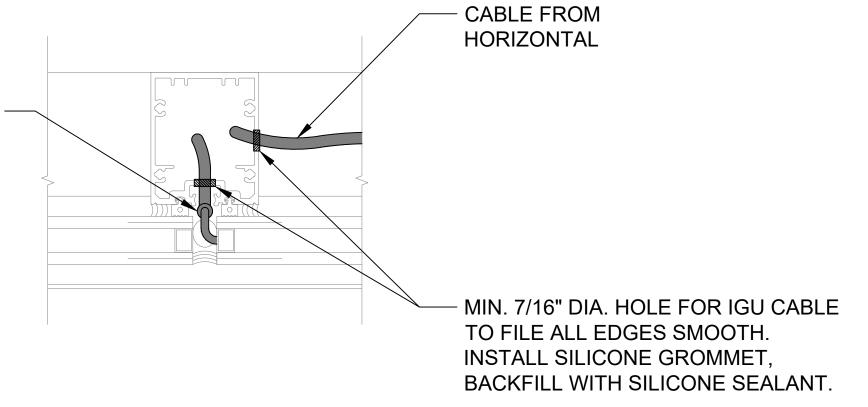
SUGGESTED SMART WINDOW

DETAIL 4 LEFT JAMB

NO CABLE ROUTING IN SILL



IGU CABLE CONNECTION TO IGU SWC IN BUTT JOINT. INSTALL SMALLER BACKER ROD TO ACCOMMODATE AS REQUIRED.



DETAIL 5 VERTICAL MULLION

DETAIL 3

INSTALLATION DETAILS: FOR YWW 45 FI SSG OG - WW

VIEW INC. CONFIDENTIAL: THIS DOCUMENT AND THE INFORMATION CONTAINED IN IT ARE CONFIDENTIAL, AND CANNOT BE COPIED OR DISCLOSED IN WHOLE OR IN PART WITHOUT THE EXPRESS WRITTEN CONSENT OF VIEW, INC.®

view

195 SOUTH MILPITAS BLVD.

MILPITAS, CA 95035

www.viewglass.com

v. 408/263.9200

VIEW, INC.®

SCALE: 1:2